

Cleaning Tool

for Primado2 Attachments



Primado2

Efficient cleaning of contaminants in the lumen

Reduce the risk of excessive heat development and malfunction of attachments due to insufficient cleaning



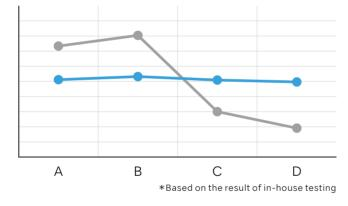
Contaminants in the lumen

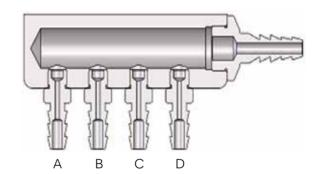
Specially designed Cleaning Holder

Maintains balance of flow rate in each outlet

Comparison table of flow rate*

- Controlled Design
- Uncontrolled Design





Choice of cleaning options

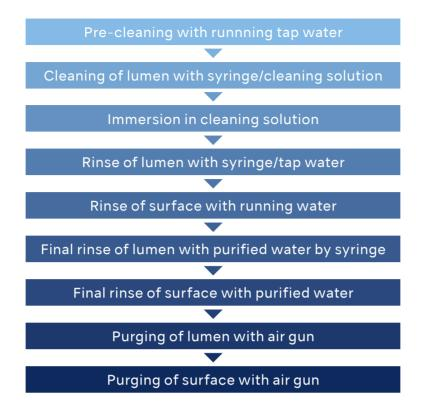
Manual cleaning

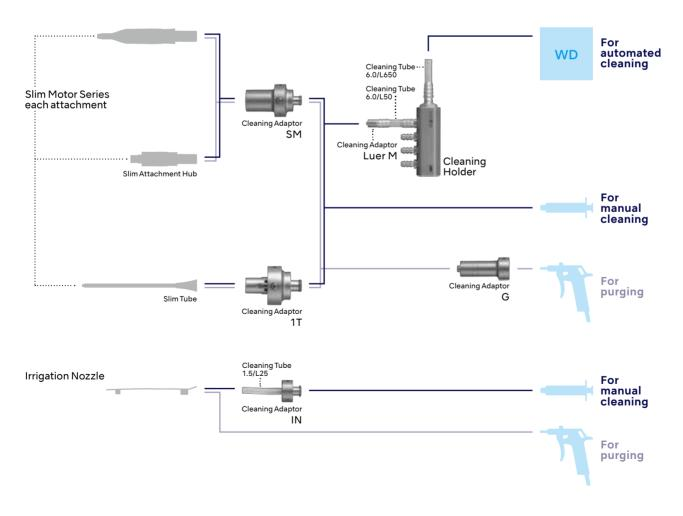


Washer disinfector



Cleaning process steps for manual cleaning





^{*}Please be sure to read the reprocessing manual.

^{*}These Cleaning Tools can not be used with the Bone Saw Attachment.

^{*}Cleaning Adaptor IN can not be used for automated cleaning.

Description		Order code	
Cleaning Holder		PD-CTH	Bundled Item: PD-CTTU-606501 PD-CTTU-600504
Cleaning Adaptor Luer M		PD-CTAD-LM	
Cleaning Adaptor SM	Ť	PD-CTAD-SM	
Cleaning Adaptor 1T		PD-CTAD-1T	
Cleaning Adaptor IN	4	PD-CTAD-IN	Bundled Item: PD-CTTU-150252
Cleaning Adaptor G	I	PD-CTAD-G	
Cleaning Tube 6.0/L650	0	PD-CTTU-606501	
Cleaning Tube 6.0/L50	Alle	PD-CTTU-600504	
Cleaning Tube 1.5/L25		PD-CTTU-150252	
EZ Spray Adaptor		PD-EZ-M	
Spray Adaptor for Slim		P200-EZ-SM	
Spray Adaptor for Bone Saw		P200-EZ-BM	
Spray Adaptor for WPD		P200-EZ-WPD	
PANA SPRAY Plus		Z182600	